

# **Master-Fit**

### **FEATURES**

The Master-Fit® BTR series provides outstanding performance and maximum installation flexibility for both new construction and replacement applications. Multiple options for placement of water connections and low installation clearances are additional installer-friendly features.

### THE ELIMINATOR™ SELF-CLEANING SYSTEM

- Designed to significantly reduce or eliminate sediment build-up inside the tank
- Reduced sediment build-up maintains rated thermal efficiency and reduces water heating costs
- Self-cleaning system maximizes tank life

### FACTORY-INSTALLED DRAFT DIVERTER AND AUTOMATIC FLUE DAMPER (BTR-120-400 Models)

- Low-profile draft diverter helps for installation in tight spaces
- Automatic motorized flue damper helps minimize standby heat loss
- BTR-500 Model features induced draft design and no damper

### THREE WATER CONNECTION OPTIONS FOR ADDED FLEXIBILITY

- Hot and cold water connections can be made through front, top or rear of unit
- Eliminator™ system operates when cold water is connected through front

### PERMAGLAS® ULTRA COAT™ GLASS LINING

- Exclusive process provides superior protection against corrosion
- CoreGard™ anode rods with stainless steel core provide additional corrosion protection

### INTERMITTENT ELECTRONIC IGNITION

- Eliminates standing pilot, saves energy
- Includes power ON/OFF switch
- Provides flame failure response in less than one second

### FACTORY- INSTALLED, CSA CERTIFIED AND ASME RATED T&P RELIEF VALVE

### **MAXIMUM HYDROSTATIC WORKING PRESSURE: 160 PSI**

### **80% THERMAL EFFICIENCY**

### **CODES AND STANDARDS**

- Design-certified by UL (Underwriters Laboratories), according to ANSI Z.21.10.3 - CSA 4.3 standards governing storage-type water heaters
- Meets the thermal efficiency and standby loss requirements of the U. S. Department of Energy and current edition of ASHRAE/IESNA 90.1
- Design-certified by Underwriters Laboratories Sanitation to NSF Standard 5 for 180°F (82°C) water
- Optional ASME tank construction available

### THREE-YEAR LIMITED TANK WARRANTY

■ For complete warranty information, consult written warranty shipped with water heater or contact A. O. Smith

## **BTR-120** through BTR-500(A)







### **OTHER MASTER-FIT® FEATURES**

### **FULLY AUTOMATIC CONTROL SYSTEM**

- Manual-reset gas shut-off device prevents excessive water temperature
- Adjustable thermostat with 120°F 180°F range
- Gas pressure regulator and pilot filter

### **HANDHOLE CLEANOUT**

■ Allows easy access to tank interior for cleaning

### **PLUG KITS**

■ Pipe nipples and caps included to plug unused water connections MASTER-FIT® OPTIONS:

### MANIFOLD KITS FOR MULTIPLE HEATER INSTALLATIONS

- ☐ 2-unit kit, Part Number 9003426205
- ☐ 3-unit kit, Part Number 9003427205
- ☐ 4-unit kit, Part Number 9003428205

### **OPTIONAL LEG KIT TO MEET NSF STANDARD 5**

☐ For all BTR models, Part Number 9003425205

### **MECHANICAL VENTING KITS**

- ☐ For BTR-120 through BTR-200, Part Number 9006015005
- ☐ For BTR-250 through BTR-500, Part Number 9006016005
- ☐ For installation of approved power venter to operate in conjunction with water heater thermostat
- ☐ Field wiring should conform to latest version of the National Electric Code ANSI/NFPA No.70
- ☐ For more information, consult manual shipped with water heater or contact the A. O. Smith Technical Support Center at 1-800-527-1953

WATER CONNECTIONS							
TOP INLET AND OUTLET	1-1/2" on all models except BTR-251 and BTR-305, not equipped with top connections						
FRONT INLET AND OUTLET	2" on BTR-200, BTR-250, BTR-275 and BTR-400, 1-1/2" on all other models						
BACK INLET AND OUTLET	2" on BTR-198, BTR-200, BTR-250 BTR-275 and BTR-400, 1-1/2" on all other models						

For Technical Information and Automated Fax Service, call 800-527-1953. A. O. Smith Corporation reserves the right to make product changes or improvements without prior notice.

**Revised February 2013** Page 2 of 4 www.hotwater.com AOSCG10300



### **CAPACITY, INPUT AND OUTPUT**

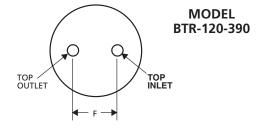
MODEL	BTU INPUT PER	GALLONS OR	TANK	GPH OR	RECOVERY - GALLONS OR LITRES PER HOUR AT DEGREE RISE				
NUMBER		LITRES	SIZE	LPH	40°F	100°F	140°F		
	HOUR				22°C	56°C	78°C		
BTR-120	120,000	U.S. Gallons	71	GPH	291	116	83		
		Litres	268	LPH	1102	439	314		
BTR-154	154,000	U.S. Gallons	81	GPH	373	149	107		
DIN-134		Litres	307	LPH	1412	564	405		
BTR-180	180,000	U.S. Gallons	81	GPH	434	175	124		
		Litres	307	LPH	1643	659	469		
BTR-197	199,000	U.S. Gallons	100	GPH	482	193	138		
		Litres	379	LPH	1825	731	522		
BTR-198	199,000	U.S. Gallons	100	GPH	482	193	132		
B1K-196		Litres	379	LPH	1825	731	500		
BTR-199	199,000	U.S. Gallons	81	GPH	482	193	132		
D1N-199		Litres	307	LPH	1825	731	500		
BTR-200 (A)	199,000	U.S. Gallons	100	GPH	482	193	132		
B1K-200 (A)		Litres	379	LPH	1825	731	500		
BTR-250 (A)	250,000	U.S. Gallons	100	GPH	606	242	173		
BTR-230 (A)		Litres	379	LPH	2294	918	655		
BTR-251 (A)	251,000	U.S. Gallons	65	GPH	608	243	174		
B1K-231 (A)		Litres	246	LPH	2303	921	658		
BTR-275 (A)	275,000	U.S. Gallons	100	GPH	667	267	190		
BTR-273 (A)		Litres	379	LPH	2524	1009	721		
BTR-305 (A)	305,000	U.S. Gallons	65	GPH	739	296	211		
		Litres	246	LPH	2799	1120	800		
BTR-365 (A)	365,000	U.S. Gallons	85	GPH	885	354	253		
		Litres	322	LPH	3349	1340	957		
BTR-400 (A)	390,000	U.S. Gallons	100	GPH	945	378	270		
B1N-400 (A)		Litres	379	LPH	3576.8	1430.7	1022		
BTR-500 (A)*	500,000	U.S. Gallons	85	GPH	1212	485	346		
BTK-300 (A)*		Litres	322	LPH	4588	1835	1311		

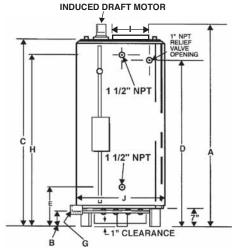
 $\leftarrow$ 

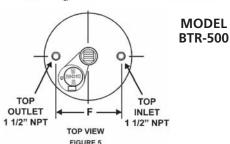
Maximum gas supply pressure (natural and propane gas): 14"w.c.
Minimum gas supply pressure, natural gas: 4.5" w.c. Minimum gas supply pressure, propane gas: 11"w.c.
Manifold pressure, natural gas: 3.5" w.c. Manifold pressure, propane gas: 10"w.c.
Electrical requirements: 120 VAC,7.Amp, Electrical requirements with Power Venter: 120 VAC,3.0 FLAAmps
\*Induced draft design, Category I Venting

1" NPT RELIEF VALVE OPENING OUTLET

> INI FT 1" CLEARANCE **GAS CONNECTION**







For Technical Information and Automated Fax Service, call 800-527-1953. A. O. Smith Corporation reserves the right to make product changes or improvements without prior notice.

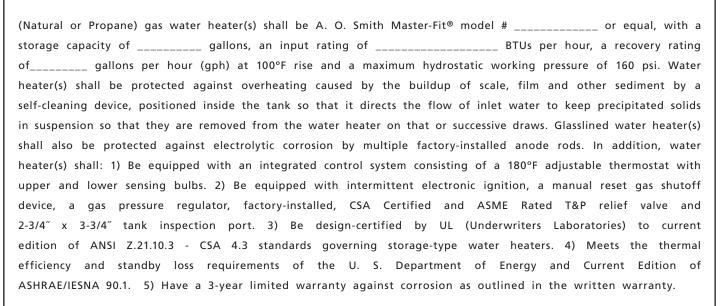


### **DIMENSIONS AND SHIPPING WEIGHTS**

MODEL	INCHES OR	DIMENSIONS									SHIPPING WEIGHT		
NUMBER	CM	Α	В	С	D	E	F	G	Н	1	J	STANDARD	ASME
BTR-120*	Inches	69-3/4	4-1/4	59-1/2	50-7/8	19-11/16	19	1/2	51-7/8	6	27-3/4	400 Lbs.	-
	CM	177	11	151	129	50	48	-	132	13	71	182 Kg	
BTR-154	Inches	73	4-1/4	66-1/2	57-7/8	19-11/16	19	1/2	59	6	27-3/4	470 Lbs.	-
	CM	185	11	169	147	50	48	-	150	15	71	213 Kg	-
BTR-180	Inches	67-1/2	4-1/2	62	53-5/8	20-1/2	21	1/2	54-5/8	6	27-3/4	470 Lbs.	-
	CM	171	12	157	136	52	53	-	139	15	71	213 Kg	-
BTR-197	Inches	75	4-1/2	70	61-5/8	20-1/2	21	1/2	62-5/8	6	27-3/4	603 Lbs.	
B1K-19/	CM	192	12	178	157	52	53	-	159	15	71	273 Kg	-
BTR-198	Inches	75	4-1/2	70	61-5/8	20-1/2	21	1/2	61-1/2	6	27-S//4	603 Lbs.	-
D1V-130	CM	192	12	178	157	52	53	-	150	15	71	273 Kg	-
BTR-199	Inches	67-1/2	4-1/2	62	53-5/8	20-1/2	21	1/2	54-5/8	6	27-3/4	470 Lbs.	-
DIN-133	CM	171	12	157	136	52	53	-	139	15	71	213 Kg	-
BTR-200 (A)	Inches	72	4-1/2	65-1/8	55-7/8	19-3/4	23	1/2	56-3/8	6	30-1/4	630 Lbs.	725 Lbs.
D1K-200 (A)	CM	183	12	165	142	50	58	-	143	15	77	286 Kg	329 Kg
BTR-250 (A)	Inches	72	4-1/2	65-1/8	55-7/8	19-3/4	23	1/2	56-3/8	8	30-1/4	630 Lbs.	725 Lbs.
B1K-230 (A)	CM	183	12	165	142	50	58	-	143	20	77	286 Kg	329 Kg
BTR-251 (A)	Inches	75	4-1/2	65-3/4	57-1/4	20	N/A	1/2	58-3/4	8	27-3/4	750 Lbs.	862 Lbs.
B1K-231 (A)	CM	191	12	167	145	51	N/A	-	149	20	71	341 Kg	391 Kg
BTR-275 (A)	Inches	72	4-1/2	65-1/8	55-7/8	19-3/4	23	1/2	56-3/8	8	30-1/4	630 Lbs.	725 Lbs.
D1N-2/3 (A)	CM	183	12	165	142	50	58	-	143	20	77	286 Kg	329 Kg
BTR-305 (A)	Inches	75	4-1/2	65-3/4	57-1/4	20	N/A	1/2	58-3/4	8	27-3/4	750 Lbs.	862 Lbs.
	CM	191	12	167	145	51	N/A	-	149	20	71	341 Kg	391 Kg
BTR-365 (A)	Inches	79-1/2	4-1/2	70-1/4	62-1/2	22-1/2	23	3/4	63	8	27-3/4	725 Lbs.	833 Lbs.
	CM	202	12	178	159	57	58	-	160	20	71	329 Kg	379 Kg
BTR-400 (A)	Inches	75-1/2	4-1/2	67-1/2	58-1/4	26-3/4	23	3/4	59	8	30-1/4	760 Lbs.	874 Lbs.
D11/-400 (A)	CM	192	12	171	148	68	58	-	150	20	77	345 Kg	396 Kg
BTR-500 (A)	Inches	81-1/2	17-1/2	77-1/4	67-1/2	27-13/100	21	1	67-1/2	8	27-3/4	812 Lbs.	857 Lbs.
	CM	209	12	187	166	65	53	-	167	20	71	368 Kg	389 Kg

BTR-250 (A), BTR-251 (A), BTR-275 (A) models shipped with 8" to 6" vent reducer. Certified for both 6" or 8" vent.

### SUGGESTED SPECIFICATION



For Technical Information and Automated Fax Service, call 800-527-1953. A. O. Smith Corporation reserves the right to make product changes or improvements without prior notice.

<sup>\*</sup>BTR-120 approved for 5" venting using field supplied 6" to 5" reducer.